

Preparing For Emergencies & Disasters

Preparedness: As Simple As...

- 1. Know Your Hazards
- 2. Important Contacts & Community Plan
- 3. Know Where You Will Go
- 4. Sign Up For Alerts & Low Cost Items
 To Have
- 5. Your Pets
- 6. Tips To Get Ready
- 7. Additional Resources

BEFORE AN EMERGENCY OR DISASTER

- Talk to your family, friends and service/care providers about possible emergencies & disasters in your area
- Make a simple plan and give family, friends and service/care providers a copy
- Know how to get updates and information when an emergency or disaster happens





Know Potential Hazards



For An Emergency or Disaster



EARTHQUAKE

Take Action

- Drop, cover, and hold on
- AVOID anything that can fall on/ under you
- DO NOT run outside
- DO NOT use elevators
- AVOID the coast



FIRE

Take Action

- Call 911, alert others & exit the building
- Put hand on door and if it is hot, DO NOT open it
- DO NOT return until officials say it's okay



FLOOD

Take Action

- AVOID power lines
- Go to higher ground
- NEVER walk, swim or drive through flood water or mudflow



POWER OUTAGE

Take Action

You may lose power due to an emergency or from PG&E Planned Power Outages.

SIGN UP FOR PG&E ALERTS

During Outages Only:

 To report an outage & get updates during an outage: Call 1-800-743-5002

For PG&E's Planned Power Outages Advance Alerts Only:

- For text alerts: Text "ENROLL" to 97633
- For phone call alerts if you do not have a PG&E account: Call 1-877-900-0743
- For phone call alerts if you have a PG&E account: Call 1-866-743-6589
- Apply for Medical Baseline if you rely on power for a medical necessity Call 1-800-743-5000

IF TOLD TO SHELTER IN PLACE

- Go inside to a room with no/few windows & stay there until officials say it is safe
- Turn off and close fans, vents, windows & doors
- Seal cracks with plastic sheeting or a wet cloth

IF TOLD TO EVACUATE

- Take all household members, pets, medications, documents & GO-KIT with you
- Go to a family/friend's home, hotel or public shelter
- Do not return until officials say it is safe

For More Information: <u>www.ready.gov</u>

Radio Stations: KSCO – AM 1460

KION – AM 1460 KGO – AM 810 KPIG – FM 107.5

KTGE – AM 1570 (Salinas) - para Español KZSF – AM 1370 (San Jose) - para Español

COMMUNITY PLAN

CREATE A SUPPORT NETWORK

- 1. Ask family, friends and your support network to be part of your emergency plan; include an out of area person.
- 2. Put **contact info** for your support network in your GO-KIT.



- 4. **Practice the plan** with your support network at least twice a year.
- 5. **Encourage** friends and family to create their owns support networks.



BUDDY SYSTEM

It is a good idea to have a person or two that **call or visit daily** to check on you and make sure everything is okay. This level of communication **can save your life**.





IMPORTANT CONTACTS

Fill out this important contacts sheet and put a copy in your GO-KIT.

Have every household member put a copy in their wallet, purse, or back pack.

Take a picture of it and send it to your out of area contacts by email, text and/or mail so they will also have it.

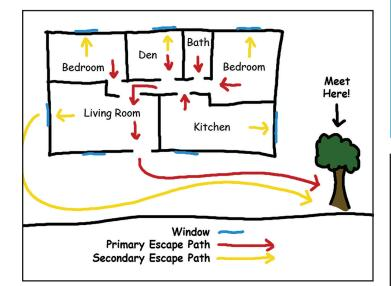
Your Buddy System or Support Network Contacts	Your Buddy System or Support Network Contacts
Name:	Name:
Phone:	Phone:
Address:	Address:
Work/school phone number:	Work/school phone number:
How can they help me:	How can they help me:
Where I Can Go If	I Need To Evacuate
Near my home:	
How will I get there:	
In/near my neighborhood:	
How will I get there:	
Out of town:	
How will I get there:	
Out of Area Contact	Out of Area Contact
Name:	Name:
Phone:	Phone:
Address:	Address:
My D	Ooctors
Name:	Phone:
Name·	Phone:

Practice your plan at least twice a year

Know Where to Go... and How to Get There

Evacuation meeting location in our neighborhood:	TIP
If we cannot return home or need to evacuate, the meeting place outside of our neighborhood is:	If you cannot evacuate alone, make sure your plan includes information on who can help
The route from our house to our meeting place outside of our neighborhood is:	you/who will check on you. Arrange for someone to check on and assist you.
	on and assist you.

HOUSEHOLD EVACUATION PLAN




Use the graph on the following page to draw a map of your home and make an evacuation plan.

KNOW THE EXITS

Do you know two ways out of every room in your home in case of a fire? Draw a floor plan of your bedroom in the space below and circle the two ways to get out.

Hint: one may not be a door!



Draw a map of your home, showing all doors and windows. Make sure you show at least TWO WAYS out of your home and every room. Use this for your home evacuation plan.







Stay Informed Sign Up For Alerts & Notifications



Santa Cruz County's Reverse 911 Call Alert System for calls to your cell phone or VOIP phone.

You will receive location—specific information.

Update when your phone number changes.

1. Register online at http://www.scr911.org/

TIP:
You can be
anonymous, if
you prefer!

2. Once you are on the website, click on "CODE RED"

PG&E's Planned Power Outages Notification System (when PG&E plans to turn power off)

1. For text alerts (anyone, with or without a PG&E Account can sign up)



Text: "ENROLL" to 97633 (update yearly)

2. For phone call alerts (if you do not have a PG&E Account)



Call: 1-877-900-0743 (update yearly)

For phone call alerts (if you have your own PG&E Account)



Call: 1-866-743-6589 (update yearly)

4. For Medical Baseline Notifications, if someone in your household relies on power (gas and/or electric) for a medical necessity



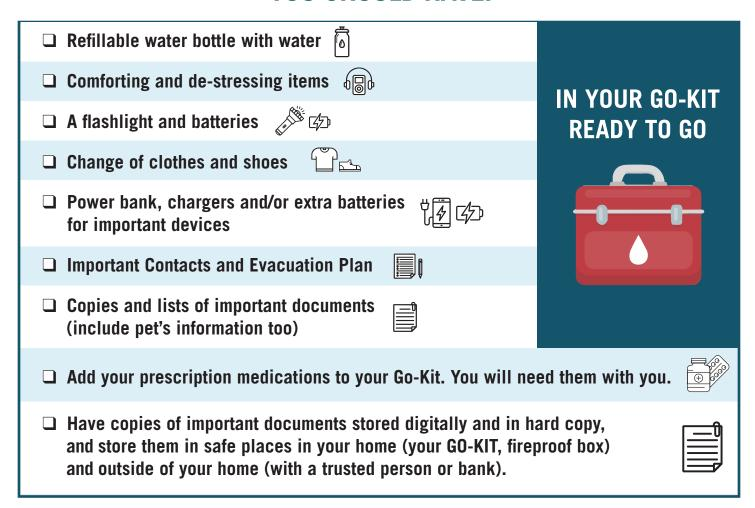
Call: 1-800-743-5000 to get application (ASK US FOR AN APPLICATION)

Low Cost Items to Have



Be ready to leave your home quickly in case of an emergency or disaster.

YOU SHOULD HAVE:



HELPFUL DOCUMENTS TO HAVE:

- Identification (passports, IDs, etc.)
- Medical (prescriptions, allergies, vaccinations, medical conditions, doctor contact info, etc.)
- Picture of you with your pet

DOCUMENTS TO CONSIDER HAVING:

- Financial information for accounts and bills
- Important computer files and passwords
- Pet's shot records, microchip number and license

My important documents are stored at/with: _____

□ Sturdy shoes 🛴	NEAR YOUR BED
A jacket and/or other protective clothing	
☐ A flashlight or light stick	



How to Prepare Pets for Emergencies or Disasters



BE READY, PLAN AHEAD

Disasters can happen at any time. Create a buddy system with neighbors, friends or family

TIP: Store an extra leash at the door!

friends or family to check on your furry friends in the event of a disaster.

VETS KNOW BEST!

Most veterinarian offices provide microchips in the event of separation, discuss the best option for your pet!

PET GO-KIT: SIMPLE AS...

- 1. Pet carrier or crate
- 2. Medications (flea, heartworm, etc.)
- 5-7 days of food and water in airtight containers
- Documents (include a
 4. picture of you with your pet, records, license, etc.)

DON'T FORGET:

Comfort items for your pet, such as a favorite toy and blanket!

FOR MORE INFORMATION:

https://www.ready.gov/pets

Tips On Getting Ready

For An Emergency or Disaster





GET READY PERSONAL + FAMILY

Get Ready by
ensuring the safety
of you and your
loved ones. Create a
communication plan,
evacuation plan,
and gather GO-KIT
supplies and items
specific to you and
your family's needs.

Your family is unique, your GO-KIT should be too.

Call 2-1-1 for local shelter information.



GET READY PETS

Large or small, help your pet Get Ready by packing a GO-KIT including food, water, toys, vaccination records, and pictures of you with your pet(s). If separated, having pictures of you with your pet(s) will help show you are the owner.

In a disaster, what is good for you, is also good for your pet(s).



GET READY SPECIAL NEEDS

Children may have extra needs before, during, and after an emergency. Teach kids to Get Ready by involving them in creating your plan.

People with Medical
Needs should
prepare with backup
equipment &
additional assistance.

Decrease stress by including comfort items in your GO-KIT.



GET READY POWER SAFETY

Everyone should Get
Ready for PG&E Public
Safety Power Shutoffs.
When conditions
warrant, PG&E will turn
power off to reduce the
risk of wildfires.

GET PG&E PLANNED POWER OUTAGE ALERTS

- For text alerts: Text "ENROLL" to 97633
- For phone call alerts if you do not have a PG&E account: Call 1-877-900-0743
- For phone call alerts if you have a PG&E account: Call 1-866-743-6589
- If you rely on power for a medical necessity, call 1-800-743-5000 for information on how to sign up for Medical Baseline Notifications

For more information visit: www.ready.gov • www.pge.com

RESOURCES FOR MORE INFORMATION

General Emergency Preparedness

- Department of Homeland Security Ready Campaign: http://ready.gov/
- American Red Cross: https://www.redcross.org/get-help/how-to-prepare-for-emergencies/
- Federal Emergency Management Agency (FEMA): https://www.fema.gov/disaster/
- Center for Disease Control and Prevention: https://emergency.cdc.gov/
- National Weather Service (NWS): https://www.weather.gov/sgf/disaster_preparedness

Local Resources

- Santa Cruz County Office of Emergency Services: http://www.co.santa-cruz.ca.us/
 Departments/EmergencyServices.aspx
- Santa Cruz County Health Services Agency: http://www.santacruzhealth.org/HSAHome/HSADivisions/PublicHealth/EmergencyPrepare dness.aspx
- Santa Cruz County Community Emergency Response Team (CERT): https://santacruzcountycert.org/
- Santa Cruz County Local Resources: https://www.211santacruzcounty.org/

Just for Children

Sesame Street: https://www.sesamestreet.org/toolkits/ready

Fires

- National Fire Protection Association (NFPA): https://www.nfpa.org/Public-Education/Staying-safe/Preparedness/Emergency-Preparedness
- California Department of Forestry & Fire Protection (Cal Fire): https://www.readyforwildfire.org/

Floods

- FEMA'S Flood Smart: https://www.fema.gov/national-flood-insurance-program
- California Department of Water Resources: https://water.ca.gov/What-We-Do/Flood-Preparedness

Earthquakes

- Earthquake Country Alliance: https://www.earthquakecountry.org/
- California Earthquake Authority: https://www.earthquakeauthority.com/

RESOURCES FOR STAYING INFORMED

Be Alert

- Sign up for code red at http://www.scr911.org/ and/or get Red Cross Emergency Alerts by downloading their app or texting "GETEMERGENCY" to 90999
- Sign up for PG&E Planned Power Outage Alerts by Texting "ENROLL" to 97633, or by calling 1-877-900-0743 if you do not have a PG&E Account, or by calling 1-866-743-6589 if you have your own PG&E Account

Check Local Media:

- Television Stations:
 - » KSBW
 - » KION
 - » KSMS TV (Monterey) para Español

Written (Newspaper/Online):

- » Santa Cruz Sentinel (https://www.santacruzsentinel.com/)
- » The Pajaronian para Español (https://pajaronian.com/)

Radio Stations:

- » KPIG FM 107.5
- » KSCO AM 1080 KSCO is the local Emergency Broadcast Station
- » KION AM 1460
- » KGO AM 810
- » KTGE AM 1570 (Salinas) para Español
- » KZSF AM 1370 (San Jose) para Español
- NOAA Weather Radio All Hazards (NWR) is a nationwide network of radio stations broadcasting continuous weather and emergency information from the nearest National Weather Service office. You can buy a NWR radio online and at most home improvement and electronic stores.

Check Social Media:

- » FACEBOOK at https://www.facebook.com/
- » INSTAGRAM at https://www.instagram.com/
- » NEXT DOOR at https://nextdoor.com/